



This document contains the answer keys, rubrics, and Scoring Notes for items on the Grade 6 Science Practice Test. Additional Practice Test resources are available in the LDOE <u>Practice Test Library</u>.

UPDATES INCLUDED - AUGUST 2021

 Student Responses with Annotations -Session 1 Item 8 (CR)
 Session 1 Item 12 (CR)

Session	Set	Sequence	Item	Key	Point	Alignment
00001011	00.	Coquonico	Туре	lioy	Value	, wighthout
1		1	MC	С	1	PE: 6-MS-PS4-2
						SEP: 2. Developing and using models
						DCI: MS.PS4A.b
1		2	TEI	See	2	PE: 6-MS-PS4-2
				Rubric		SEP: 2. Developing and using models
						DCI: MS.PS4B.a
1	Properties of	3	MC	D	1	PE: 6-MS-PS4-1
	Light and					SEP: 5. Using mathematics and
	Sound Waves					computational thinking
	Sound waves					DCI: MS.PS4A.a
						CCC: Patterns
1		4	TPD:	A/C	2	PE: 6-MS-PS4-1
			MC/			SEP: 5. Using mathematics and
			MC			computational thinking
						DCI: MS.PS4A.a
						CCC: Patterns
1		5	MC	В	1	PE: 6-MS-LS1-1
						SEP: 3. Planning and carrying out
						investigations
						DCI: MS.LS1A.a
				_		CCC: Scale, Proportion and Quantity
1		6	TEI	See	2	PE: 6-MS-LS1-2
				Rubric		SEP: 2. Developing and using models
						DCI: MS.LS1A.b
	Organelles					CCC: Structure and Function
1	Organionoo	7	MS	A, C,	1	PE: 6-MS-LS1-1
				E		SEP: 3. Planning and carrying out
						investigations
						DCI: MS.LS1A.a
			0.5	0		CCC: Scale, Proportion and Quantity
1		8	CR	See	2	PE: 6-MS-LS1-2
				Rubric		SEP: 2. Developing and using models
						DCI: MS.LS1A.b
						CCC: Structure and Function
1		9	MC	В	1	PE: 6-MS-ESS1-2
						SEP: 2. Developing and using models
	Asteroids in the					DCI: MS.ESS1B.a
	Solar System	10		0		CCC: Systems and System Models
1		10	TEI	See	1	PE: 6-MS-ESS1-3
				Rubric		DCI: MS.ESS1B.a
						CCC: Scale, Proportion and Quantity





Session	Set	Sequence	Item Type	Key	Point Value	Alignment
1		11	TPD:	D/C	2	PE: 6-MS-ESS1-3
' '			MC/	D/O	_	SEP: 4. Analyzing and interpreting data
			MC			DCI: MS.ESS1B.a
			IVIO			CCC: Scale, Proportion and Quantity
						Coo. Scale, 1 Toportion and Quantity
	Asteroids in the Solar System					
1	Oolal Oystolli	12	CR	See	2	PE: 6-MS-ESS1-2
				Rubric		SEP: 2. Developing and using models
						DCI: MS.ESS1B.a
						CCC: Systems and System Models
1		13	MS	A, C	1	PE: 6-MS-LS2-3
						SEP: 2. Developing and using models
						DCI: MS.LS2B.a
						CCC: Energy and Matter
1	Ota - I-I	14	TEI	See	2	PE: 6-MS-PS2-2
	Standalone			Rubric		SEP: 3. Planning and carrying out
	Items					investigations
						DCI: MS.PS2A.b
1		15	TPD:	See	2	PE: 6-MS-PS1-1
			TE/	Rubric		SEP: 2. Developing and using models
			MC			DCI: MS.PS1.A.a
2		16	MC	В	1	PE: 6-MS-PS3-1
_		.0				SEP: 4. Analyzing and interpreting data
						DCI: MS.PS3A.a
						CCC: Scale, Proportion and Quantity
2		17	TEI	See	2	PE: 6-MS-PS3-1
_		.,		Rubric	_	DCI: MS.PS3A.a
				rtabile		CCC: Scale, Proportion and Quantity
2		18	MC	D	1	PE: 6-MS-PS3-2
		10	1010		'	SEP: 2. Developing and using models
	Marbles					DCI: MS.PS3A.b
	Marbics					CCC: Systems and System Models
2		19	TPI:	B, D/	2	PE: 6-MS-PS3-2
-		19	MS/	В, Б/	_	SEP: 2. Developing and using models
			MC	6		DCI: MS.PS3C.a
			IVIC			CCC: Systems and System Models
2		20	ER	See	9	PE: 6-MS-PS3-2
-		20	LN	Rubric	ع ا	SEP: 2. Developing and using models
				Kubiic		DCI: MS.PS3A.b
2		21	MO	С	1	CCC: Systems and System Models PE: 6-MS-LS1-2
-		<u> </u>	MC		'	
						SEP: 2. Developing and using models
	Ctond-l					DCI: MS.LS1A.b
	Standalone	00	TC:	0		CCC: Structure and Function
2	Items	22	TPI:	See	2	PE: 6-MS-ESS3-4
			TE/	Rubric		SEP: 7. Engaging in argument from evidence
			MC			DCI: MS.ESS3C.b





Session	Set	Sequence	Item Type	Key	Point Value	Alignment
2		23	TPI:	See	2	PE: 6-MS-ESS1-1
_	Standalone	20	TE/	Rubric	_	SEP: 2. Developing and using models
	Items		MC	rtabile		DCI: MS.ESS1A.a
						CCC: Patterns
3		24	MC	В	1	PE: 6-MS-PS2-3
			0			DCI: MS.PS2B.a
						CCC: Cause and Effect
3		25	TEI	See	2	PE: 6-MS-PS2-3
				Rubric	_	DCI: MS.PS2B.a
	Changes in					CCC: Cause and Effect
3	Earth's	26	TEI	See	1	PE: 6-MS-PS2-5
	Magnetic Field			Rubric		SEP: 3. Planning and carrying out
	5					investigations
						DCI: MS.PS2B.c
3		27	CR	See	2	PE: 6-MS-PS2-5
			• • •	Rubric	_	SEP: 3. Planning and carrying out
						investigations
						DCI: MS.PS2B.c
						CCC: Cause and Effect
3		28	MC	С	1	PE: 6-MS-LS2-1
						SEP: 4. Analyzing and interpreting data
						DCI: MS.LS2A.b
						CCC: Cause and Effect
3		29	MC	С	1	PE: 6-MS-LS2-1
						SEP: 4. Analyzing and interpreting data
						DCI: MS.LS2A.c
	A ' I					CCC: Cause and Effect
3	Anasazi and	30	TEI	See	2	PE: 6-MS-LS2-2
	the Great			Rubric		SEP: 6. Constructing explanations (for
	Drought					science) and designing solutions (for
						engineering)
						DCI: MS.LS2A.d
						CCC: Patterns
3		31	TPD:	B/	2	PE: 6-MS-LS2-2
			MC/	A, D		SEP: 6. Constructing explanations (for
			MS			science) and designing solutions (for
						engineering)
						DCI: MS.LS2A.d
						CCC: Patterns
3		32	MC	D	1	PE: 6-MS-ESS1-1
						SEP: 2. Developing and using models
						DCI: MS.ESS1B.b
3	Standalone	33	MC	В	1	PE: 6-MS-PS2-2
	Items					DCI: MS.PS2A.b
						CCC: Stability and Change
3		34	MS	B, D	1	PE: 6-MS-LS1-1
						DCI: MS.LS1A.a
						CCC: Scale, Proportion and Quantity





Session	Set	Sequence	Item	Key	Point	Alignment
		•	Type		Value	G
3		35	TEI	See	1	PE: 6-MS-PS3-2
				Rubric		SEP: 2. Developing and using models
						DCI: MS.PS3A.b
						CCC: Systems and System Models
3		36	MC	С	1	PE: 6-MS-LS2-3
						SEP: 2. Developing and using models
						DCI: MS.LS2B.a
3		37	TEI	See	2	PE: 6-MS-PS2-5
				Rubric		DCI: MS.PS2B.c
				_		CCC: Cause and Effect
3	Otan dalama	38	MC	С	1	PE: 6-MS-ESS1-2
	Standalone					DCI: MS.ESS1A.b
	Items					CCC: Systems and System Models
3		39	MC	С	1	PE: 6-MS-PS2-4
						SEP: 7. Engaging in argument from evidence DCI: MS.PS2B.b
3		40	TEI	See	2	PE: 6-MS-PS2-1
				Rubric		SEP: 6. Constructing explanations (for
						science) and designing solutions (for
						engineering)
						DCI: MS.PS2A.a
3		41	TEI	See	1	PE: 6-MS-PS4-1
				Rubric		SEP: 5. Using mathematics and
						computational thinking
						DCI: MS.PS4A.a
						CCC: Patterns





Item Types and Scoring:

• Multiple-choice (MC) questions with four answer options and only one correct answer. All MC items are worth one point each.

Multiple-select (MS) questions with five to seven answer options and more than one correct answer. For MS items, the question identifies the number of correct answers, unless it is part of a Two-part Dependent (TPD). In a TPD, the question in Part B will then be worded to "select all that apply." All MS items are worth one point each.

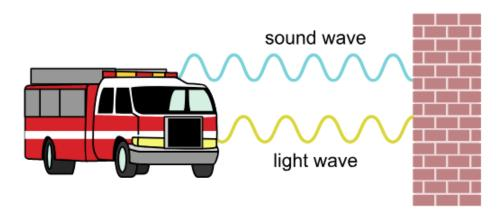
- Technology Enhanced Items (TEI): uses technology to capture student comprehension in authentic ways, previously difficult to score by machine for large-scale assessments. TE items are worth up to two points and may include item types such as, but not limited to, drag and drop, dropdown menus, and hot spots.
- Two-part Items: require students to answer two related questions, worth a total of two points. Two-part items may combine MC, MS, and/or TE item types.
 - Two-part Dependent (TPD): the first part must be correct in order to earn credit for the second part. TPDs are scored as follows:
 - If both parts are correct, score is 2.
 - If Part A is correct and Part B is incorrect or partially correct, score is 1.
 - If Part A is incorrect, score is 0 regardless of Part B.
 - Two-part Independent (TPI): each part is scored independently, with each part worth one point.
- Constructed Response (CR): requires a brief response provided by the student and will be scored using a 2-point rubric. These items may require a brief paragraph, a few sentences, and/or completion of a chart.
- Extended Response (ER): asks students to write an in-depth response that expresses the students' ability to apply all three dimensions of the LSS for Science and will be scored using a 9-point rubric.





Session 1 Item 2 (TEI) - Rubric

The diagram shows sound and light waves from an emergency vehicle traveling toward a brick wall. The brick wall has both smooth and rough surfaces.



Select the correct answer from **each** drop-down menu to complete the sentences about how each wave is affected by the brick wall.

The sound waves from the siren will

pass through and reflect off the smooth surface of the wall. The light waves from the emergency vehicle will only reflect off the smooth surface of the wall. Rougher sections of the wall surface will cause the sound and light waves from the emergency vehicle to scatter.

Scoring Notes:

This item is worth 2 points. Partial credit (1 point) will be awarded if half or more of the student responses are correct. For this item, the key contains 3 correct responses; therefore 1 point will be awarded if the student selects 2 correct responses.

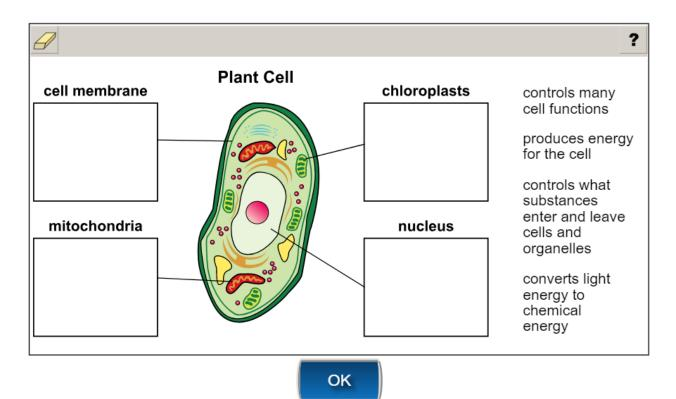




Session 1 Item 6 (TEI)

Drag **each** label describing the function of each organelle into the boxes to complete the model of a plant cell.

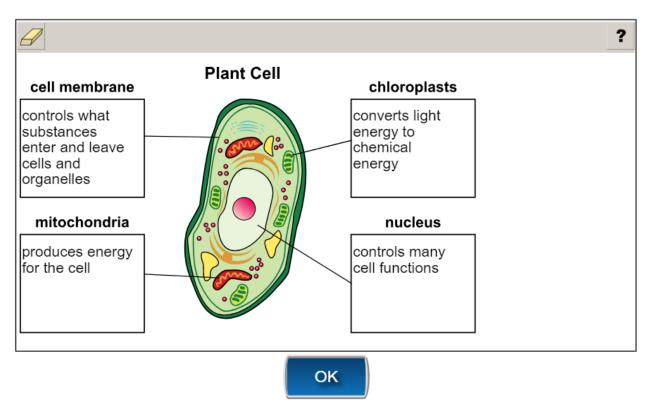
Each label will be used once.







Session 1 Item 6 (TEI) - Rubric



Scoring Notes:

This item is worth 2 points. Partial credit (1 point) will be awarded if half or more of the student responses are correct. For this item, the key contains 4 correct responses; therefore 1 point will be awarded if the student selects 2 or more correct responses.





Session 1 Item 8 (CR)

The scientists are designing an experiment to study the small, hairlike organelles on the outsides of some cells found in humans. They want to compare the structures of these organelles to cells from other multicellular organisms, such as plants. These organelles can have features with sizes as small as 50 to 100 nanometers (nm).

Use Figure 2 to identify which type of microscope the scientists should use to study the features of the hairlike organelles. Explain **one** possible function for these organelles based on where the organelles are located in the cell model in Figure 1.

Scoring Information					
Score	Description				
2	Student's response correctly identifies which type of microscope the				
2	scientists should use AND explains at least one possible function for the hairlike organelles on the outside of some human cells.				
1	Student's response correctly identifies which type of microscope the scientists should use OR explains at least one possible function for the hairlike organelles on the outside of some human cells.				
0	Student's response does not correctly identify which type of microscope the scientists should use or explain at least one possible function for the hairlike organelles on the outside of some human cells. OR Student's response is blank, irrelevant, or too brief to evaluate.				

Scoring Notes:

- Identification of the type of microscope the scientists should use to study the features of the hairlike organelles. (1 point)
- Explanation for at least one possible function for the hairlike organelles on the outside of some human or animal cells (1 point)

Examples include:

- An electron microscope should be used. The hairlike organelles could help the cell to move.
- An electron microscope should be used. The hairlike organelles could help protect the cell from harmful objects.

Accept other reasonable answers.





Student Responses for Session 1 Item 8 (CR)

The scientists are designing an experiment to study the small, hairlike organelles on the outsides of some cells found in humans. They want to compare the structures of these organelles to cells from other multicellular organisms, such as plants. These organelles can have features with sizes as small as 50 to 100 nanometers (nm).

Use Figure 2 to identify which type of microscope the scientists should use to study the features of the hairlike organelles. Explain **one** possible function for these organelles based on where the organelles are located in the cell model in Figure 1.

Response 1

The scientist should use a electron microscope to study the features of the hairlike organelles. I think that the scientist should use the electron microscopes becuause it is able to look at small things, it can see things that hte light microscope can see and it can also see more things that the light microscope can't see. One possible function for these organelles is to help protect the cell since it doesn't have a cell wall.

Score: 2

This response earns a 2. It correctly identifies which type of microscope the scientists should use to study the features of the hairlike organelles, "The scientist should use a electron microscope." The response also accurately explains at least one possible function for the hairlike organelles on the outside of some human cells, "to help protect the cell since it doesn't have a cell wall."

Response 2

Scientists should use a electron microscope. Figure 2 shows that and electron microscope has a higher amount of objects that can be seen within the range on 50 nm to 100 nm. One possible function is producing energy for the cells. As we know something has to produce energy and organelles control the growth so maybe they also produce the enrgy for the cells.

Score: 1

This response earns a 1. It correctly identifies which type of microscope the scientists should use to study the features of the hairlike organelles, "Scientists should use a electron microscope." The response inaccurately explains one possible function for the hairlike organelles on the outside of some human cells, "One possible function is producing energy for the cells. As we know something has to produce energy and organelles control the growth so maybe they also produce the enrgy for the cells."





Response 3

The scientists should use the light microscope and a possible function for the hairlike organelles is to sense anything coming toward the cell.

Score: 1

This response earns a 1. It incorrectly identifies which type of microscope the scientists should use to study the features of the hairlike organelles, "The scientists should use the light microscope." The response accurately explains at least one possible function for the hairlike organelles on the outside of some human cells, "to sense anything coming toward the cell."

Response 4

They should use a light microscope because it's not that small to use a electron microscope. It it's the size of hair than you can use a light microscope. One possible function for these organelles like the chloroplasts is giving th plant it's color. Humans don't hav that in thier cells.

Score: 0

This response earns a 0. It incorrectly identifies which type of microscope the scientists should use to study the features of the hairlike organelles, "They should use a light microscope." The response also inaccurately explains one possible function for the hairlike organelles on the outside of some human cells, "like the chloroplasts is giving th plant it's color."





Session 1 Item 10 (TEI) - Rubric

Based on Figure 1, select the correct answer from **each** drop-down menu to complete the sentence.

		ds approach Earth, the		
mass	•	of Earth can affect the	orbit	•
of the asteroids				





Session 1 Item 12 (CR)

Scientists must consider many factors when using a spacecraft to change the path of asteroids traveling close to Earth. Using Figure 1, describe how the force of gravity from Earth could affect nearby Apollo asteroids and explain how the effect of Earth's gravity could change the orbital motion of an Apollo asteroid.

	Scoring Information					
Score	Description					
	Student's response correctly describes how the force of gravity from Earth					
2	could affect nearby Apollo asteroids AND correctly explains how the effect of					
	Earth's gravity could change the orbital motion of an Apollo asteroid.					
	Student's response correctly describes how the force of gravity from Earth					
1	could affect nearby Apollo asteroids OR correctly explains how the effect of					
	Earth's gravity could change the orbital motion of an Apollo asteroid.					
	Student's response does not correctly describe how the force of gravity from					
	Earth could affect nearby Apollo asteroids or correctly explains how the effect					
0	of Earth's gravity could change the orbital motion of an Apollo asteroid.					
	OR					
	Student's response is blank, irrelevant, or too brief to evaluate.					

Scoring Notes:

- Description of how the force of gravity from Earth affects nearby Apollo asteroids (1 point)
- Explanation of how the effect of Earth's gravity can change the orbital motion of nearby Apollo asteroids (1 point)

Examples include:

- Apollo asteroids traveling close to Earth could be pulled closer to Earth by Earth's gravitational force causing the asteroid to now orbit Earth.
- Figure 1 shows that the Apollo asteroids orbit the Sun. If an Apollo asteroid gets too close to Earth, Earth's gravitational force can pull the asteroid into Earth's orbit.

Accept other reasonable answers.





Student Responses for Session 1 Item 12 (CR)

Scientists must consider many factors when using a spacecraft to change the path of asteroids traveling close to Earth. Using Figure 1, describe how the force of gravity from Earth could affect nearby Apollo asteroids and explain how the effect of Earth's gravity could change the orbital motion of an Apollo asteroid.

Response 1

The force of gravity from the Earth could affect nearby Apollo asteroids because if the gravitational pull of Earth is strong enough the asteroids will start to orbiting the Earth. According to Figure 1, the Apollo asteroids are orbiting the sun but if the get close enough the gravitational pull of Earth pull the asteroids. This means that the asteroids could orbit the earth if the gravity is strong enough.

Score: 2

This response earns a 2. It correctly describes how the force of gravity from Earth could affect nearby Apollo asteroids, "the gravitational pull of Earth pull the asteroids." The response also accurately explains how the effect of Earth's gravity could change the orbital motion of an Apollo asteroid, "This means that the asteroids could orbit the earth."

Response 2

Thanks to Earths gravatational pull and the Earth rotation on its axis the earth can pull Apollo asteroids out of orbit and orbit around the Earth.

Score: 2

This response earns a 2. It correctly describes how the force of gravity from Earth could affect nearby Apollo asteroids, "the earth can pull Apollo asteroids out of orbit." The response also accurately explains how the effect of Earth's gravity could change the orbital motion of an Apollo asteroid, "orbit around the Earth."





Response 3

The force of gravity from earth could affect nearby Apollo asteroids because the gravity is pulling the asteroids inward towards earth which makes the come down into earth. The effect of earth's gravity could change the orbital motion of an Apollo asteroid because with the gravity pulling the asteroids inward and being out of space with no gravity its just floating around in a circle but the gravity is pulling inward which may cause the asteroids to orbit in a oval motion instead of in a circular motion.

Score: 1

This response earns a 1. It correctly describes how the force of gravity from Earth could affect nearby Apollo asteroids, "the gravity is pulling the asteroids inward towards earth." The response inaccurately explains how the effect of Earth's gravity could change the orbital motion of an Apollo asteroid, "which may cause the asteroids to orbit in a oval motion instead of in a circular motion." As shown in Figure 1, the asteroids are moving in an oval motion prior to the effects of Earth's gravity.

Response 4

Since Apollo asteroids are smaller than Earth, it is possible that the force of gravity from Earth could make the asteroid revolve around the Earth just like the moon.

Score: 1

This response earns a 1. It does not describe how the force of gravity from Earth could affect nearby Apollo asteroids. The response accurately explains how the effect of Earth's gravity could change the orbital motion of an Apollo asteroid, "it is possible that the force of gravity from Earth could make the asteroid revolve around the Earth."

Response 5

Earth can effect the Apollo asteroid by the earth orbiting in the same area as the asteroids, and the way he could effect the orbit is by getting in the way and stoping them.

Score: 0

This response earns a 0. It incorrectly describes how the force of gravity from Earth could affect nearby Apollo asteroids, "the earth orbiting in the same area as the asteroids." The response also inaccurately explains how the effect of Earth's gravity could change the orbital motion of an Apollo asteroid, "by getting in the way and stoping them."





Session 1 Item 14 (TEI)

Use the information and your knowledge of science to answer the question.

A student is designing an experiment to test how different types of surfaces affect the size of the force needed to move an object. The student will use a spring scale to measure the size of the force needed to drag a brick across different flat surfaces.

Drag the correct label into **each** box in the table to identify the independent variable, dependent variable, and control variable in the experiment.

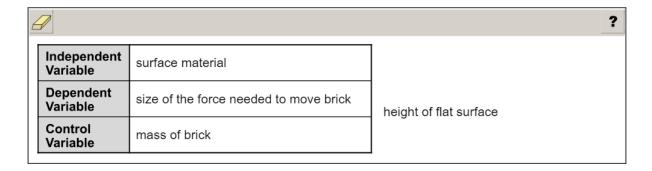
Not all labels will be used.

4		?
	Independent Variable	mass of brick
	Dependent Variable	surface material height of flat surface
	Control Variable	size of the force needed to move brick





Session 1 Item 14 (TEI) - Rubric



Scoring Notes:

This item is worth 2 points. Partial credit (1 point) will be awarded if half or more of the student responses are correct. For this item, the key contains 3 correct responses; therefore 1 point will be awarded if the student selects 2 correct responses.





Session 1 Item 15 (TPD)

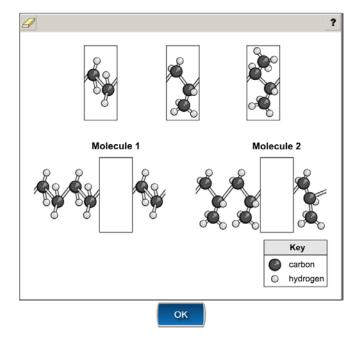
Use the information and your knowledge of science to answer the questions.

Crude oil, also known as petroleum, is a liquid that is found within the earth. This liquid can be refined to form products such as gasoline, rubber, and different plastics. The oil is made up of different types of hydrocarbon molecules, which often contain repeating units of hydrogen and carbon atoms. The hydrocarbon molecules removed from crude oil can then be used to produce other large molecules.

Part A

Drag the molecule pieces into the correct boxes that **best** complete the partial model of the two molecules formed from hydrocarbon molecules.

Each molecule piece may be used more than once. Not all molecule pieces will be used.



Part B

Which structural feature of the two molecules best explains the answer to Part A?

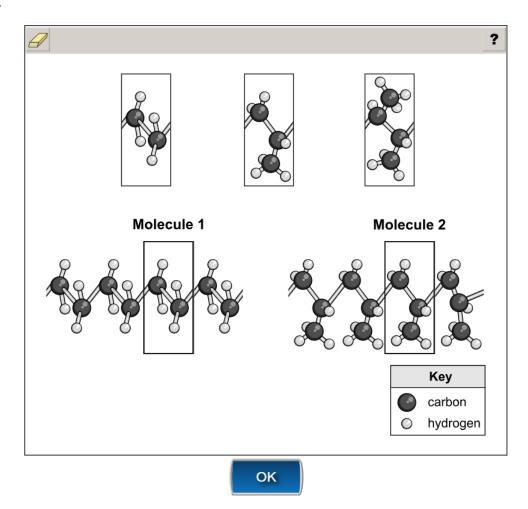
- Both molecules should contain carbon and hydrogen atoms.
- (b) The arrangement of carbon and hydrogen atoms should repeat in a regular pattern.
- © The hydrogen atoms should be smaller than the carbon atoms.
- (d) The number of hydrogen atoms should be greater than the number of carbon atoms.





Session 1 Item 15 (TPD) - Rubric

Part A



Note: In Accommodated form, Answer key will be "Piece 1 in Molecule X" and "Piece 2 in Molecule Y."

Part B

Which structural feature of the two molecules best explains the answer to Part A?

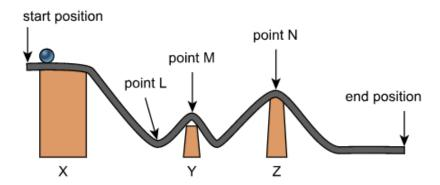
- a Both molecules should contain carbon and hydrogen atoms.
- **(b)** The arrangement of carbon and hydrogen atoms should repeat in a regular pattern.
- © The hydrogen atoms should be smaller than the carbon atoms.
- d The number of hydrogen atoms should be greater than the number of carbon atoms.





Session 2 Item 17 (TEI) - Rubric

The students measure the speed of one of the marbles at the three points shown in the figure.



Select the correct answer from **each** drop-down menu to complete the paragraph.

The speed of the marble at point L will be

faster than ▼ the speed of the marble at point M.

The speed of the marble at point N will be

slower than ▼ the speed of the marble at point M.

For the three points measured on the track, the marble will have the most kinetic energy at point L ▼ and the least kinetic energy at point N ▼.

Scoring Notes:

This item is worth 2 points. Partial credit (1 point) will be awarded if half or more of the student responses are correct. For this item, the key contains 4 correct responses; therefore 1 point will be awarded if the student selects 2 or more correct responses.





Session 2 Item 20 (ER)

The students want to see how changes to the design of the marble track will affect the speed and energy of the marbles.

As you respond to Part A, Part B, and Part C, follow the directions below.

- Address all the instructions in each prompt.
- Use evidence from the information provided and your own knowledge of science to support your responses.

Part A

One student wants to increase the potential energy of the marble at the starting position. Explain one way the students can adjust the track to increase the marble's potential energy. In your explanation,

- describe the dimensions of any materials used to adjust the track and
- explain why the adjustment to the track would increase the marble's potential energy.

Part B

Another student wants to use another marble that will have a greater kinetic energy than either the ceramic marble or the steel marble at each point along the track. Explain how the mass and size of the third marble should compare to the masses and sizes of the ceramic and steel marbles. Explain the reasoning for your answer.

Part C

One student wants to change the track so that the potential energy of the marble from point 1 to point 5 is constant. Explain how the student could change the track so that that the potential energy of the marble is constant and explain why that change will keep the potential energy constant.

Score Points

- The student's score is the sum total of all the points earned across all parts (up to an item-maximum of 9 points) of the item.
- The student's score is 0 if the response is blank, incorrect, or does not address the prompt.





Session 2 Item 20 (ER), continued

PART A (0-3 points maximum)

- 1 point for describing change to track design
- 1 point for describing dimensions or relative size of materials used
- 1 point for explaining how change increases the potential energy at the starting position

PART B (0-3 points maximum)

- 1 point for explaining that the mass of the marble should be greater than the mass of the other two balls, but the size should be the same
- 1 point for explaining that kinetic energy increases as mass increases
- 1 point for explaining that keeping the size the same will not cause additional friction that could affect the speed

PART C (0-3 points maximum)

- 1 point for describing that the student should make the track the same height throughout points 1-5.
- 1 point relating potential energy to height
- 1 point for explaining that the potential energy will be the same at all points along the track if the track height is always the same

Score Information

PART A: Student explains that block X should be replaced (1 point) with a higher block (1 point) because potential energy increases with increasing height (1 point).

- Replace block X
- Use a block with a greater height than block X
- Potential energy will increase because of the increase in height for the new block

NOTE: Accept any other plausible explanation of replacing block X with a higher block to increase the potential energy of the marble.





Session 2 Item 20 (ER), continued

Part B: Student explains the mass of the marble should be increased while the size is kept the same (1 point) because the kinetic energy increases with an increase in mass (1 point) but keeping the size the same will not cause additional friction that could affect the speed (1 point).

- Marble mass should be increased; size kept the same
- Kinetic energy increases as mass increases
- Kinetic energy decreases as the speed decreases

NOTE: Accept any other plausible explanation about increasing the mass of the marble to increase the kinetic energy of the marble.

Part C:

Student describes a change to make the track height an equal height all along the track from points 1 to 5 (1 point). Student explains that potential energy depends on height (1 point) and so an equal height throughout the track will keep the potential energy constant (1 point).

- Make the track height an equal height all along the track
- Potential energy depends on height
- An equal height will result in a constant potential energy

NOTE: Accept any other plausible explanation of how to make the track height equal along the track to result in a constant potential energy.





Student Responses for Session 2 Item 20

Part A

One student wants to increase the potential energy of the marble at the starting position. Explain one way the students can adjust the track to increase the marble's potential energy. In your explanation,

- · describe the dimensions of any materials used to adjust the track and
- explain why the adjustment to the track would increase the marble's potential energy.

Response 1

To increase the potential energy of the marble at the starting position, you can replace Block X with a block that has more energy, so instead of 45 cm for height, you can do 55 cm for height on Block X. The adjustment to the track would increase the marbles potential energy because the higher an object is, the more gravitational potential energy there is.

Score: 3

This response earns a 3. It fully and accurately describes that Block X should be replaced with a block of greater height and describes dimensions or relative size of the materials used, "you can replace Block X with a block that has more energy, so instead of 45 cm for height, you can do 55 cm for height on Block X." The response provides an explanation of how this change increases the potential energy, "The adjustment to the track would increase the marbles potential energy because the higher an object is, the more gravitational potential energy there is."

Response 2

To increase the PE, the student has to add more height because the more height the more PE. The student can do this by adding another wooden block student should add another block X because they are bigger.

Score: 2

This response earns a 2. It accurately describes the relative size of the materials used but does not accurately describe that Block X should be replaced at the starting position, "To increase the PE, the student has to add more height... The student can do this by adding another wooden block student should add another block X because they are bigger." If the response accurately noted to place Block X at the starting position, the response would receive credit. The response provides an explanation of how this change increases the potential energy, "because the more height the more PE."





Response 3

To increase the potential energy, you would want to have more hills and steeper ones. The higher up you go the more potential energy there will be. You would want more hills because it would have more higher points. Therefore increasing the amount od potential energy. I would say to add one more 30 cm block and one more 15 cm block in that order. This would make hills that would add more high points. Then I would a just the tubing to lay flatter to the east side of the blocks then curving them out at the bottom to male steeper hills and make the bottoms well equipped to go back up.

Score: 1

This response earns a 1. It does not accurately describe that Block X should be replaced with a block of greater height nor does it describe the dimensions or relative size of the materials used. The response provides an explanation of how the change increases the potential energy, "The higher up you go the more potential energy there will be."

Response 4

One way that the students can adjust the track to increase the marble's potential energy is by making the starting position way lower and that would increase the marbles potential energy because it would start off moving slow.

Score: 0

This response earns a 0. It does not describe that Block X should be replaced with a block of greater height nor does it describe the dimensions or relative size of the materials used. The response does not provide an accurate explanation of how the change increases the potential energy.





Part B

Another student wants to use another marble that will have a greater kinetic energy than either the ceramic marble or the steel marble at each point along the track. Explain how the mass and size of the third marble should compare to the masses and sizes of the ceramic and steel marbles. Explain the reasoning for your answer.

Response 1

If another marble were too have more kinetic energy than the ceramic marble or steel marble at each point on the track, the marble would have to have more mass. This is because the more mass an object has, the more kinetic energy it has. This is why you have a marble with more mass in order to have more kinetic energy than the other two marbles. If another marble were too have a different size than the ceramic marble or steel marble at each point on the track, this could affect the speed and change the kinetic energy. This is why the marble needs to stay the same size.

Score: 3

This response earns a 3. It accurately explains that the mass of the marble should be greater than the mass of the other two balls and the size of the marble should be the same, "the marble would have to have more mass, the marble needs to stay the same size." The response provides an explanation that kinetic energy increases as mass increases, "This is because the more mass an object has, the more kinetic energy it has." It provides an explanation that keeping the marble the same size will not affect the speed, "If another marble were too have a different size than the ceramic marble or steel marble at each point on the track, this could affect the speed and change the kinetic energy."

Response 2

In order to increase the kinetic energy the student must increase the mass they can do this by getting heavier or different marbles. But they cannot change the size because if they do than the marbles won't fit on the track.

Score: 2

This response earns a 2. It accurately explains that the mass of the marble should be greater than the mass of the other two balls and the size of the marble should be the same, "they can do this by getting heavier or different marbles. But they cannot change the size." The response provides an explanation that kinetic energy increases as mass increases, "In order to increase the kinetic energy the student must increase the mass." It does not provide an accurate explanation that keeping the marble the same size will not affect the speed, "the marbles won't fit on the track."





Response 3

The mass and size of the third marble should compare to the masses and sizes of the ceramic and steel marbles because the marble would have to be the same size, but it could just have a greater mass. I think this because the size doesn't really affect the kinetic energy, but speed and mass does.

Score: 1

This response earns a 1. It accurately explains that the mass of the marble should be greater than the mass of the other two balls and the size of the marble should be the same, "the marble would have to be the same size, but it could just have a greater mass." The response does not fully or accurately provide an explanation that kinetic energy increases as mass increases, nor does it fully or accurately provide an explanation that keeping the marble the same size will not affect the speed, "the size doesn't really affect the kinetic energy, but speed and mass does."

Response 4

The mass should be bigger and the size. The reason is because the more mass the faster you go. The kinetic energy is faster when lower and bigger and the mass is more.

Score: 0

This response earns a 0. It does not accurately explain that the mass of the marble should be greater than the mass of the other two balls and the size of the marble should be the same, "The mass should be bigger and the size." The response does not accurately provide an explanation that kinetic energy increases as mass increases, nor does it accurately provide an explanation that keeping the marble the same size will not affect the speed, "the more mass the faster you go. The kinetic energy is faster when lower and bigger and the mass is more."





Part C

One student wants to change the track so that the potential energy of the marble from point 1 to point 5 is constant. Explain how the student could change the track so that that the potential energy of the marble is constant and explain why that change will keep the potential energy constant.

Response 1

To get the tracks potential energy to be constant you would have to make the starting position as it is then make point 1-5 flat. You would do this because Once the marble does down hill it will keep a constant potential energy. The heigher something is the more potential energy so since the track is flat it will keep the potential energy the same.

Score: 3

This response earns a 3. It accurately describes a change to make the track equal height from points 1 to 5, "To get the tracks potential energy to be constant you would have to make the starting position as it is then make point 1-5 flat." The response accurately explains that potential energy depends on height, "The heigher something is the more potential energy." The response accurately provides an explanation that an equal height throughout the track will result in a constant potential energy, "since the track is flat it will keep the potential energy the same."

Response 2

The student will have to change the track from 1 to 5 go at a great height and become a flat surface so that the ball would not go downward to create more kinetic energy but to the same amount of potential energy for a period of time.

Score: 2

This response earns a 2. It accurately describes a change to make the track equal height from points 1 to 5, "The student will have to change the track from 1 to 5 go at a great height and become a flat surface." The response does not explain that potential energy depends on height. The response accurately provides an explanation that an equal height throughout the track will result in a constant potential energy, "to the same amount of potential energy for a period of time."





Response 3

The student could make all of the blocks to the same height, and that would make the track so that the potential energy of the marble is constant. The change would keep the potential energy constant because if all of the blocks are at the same height, then the track will be at the same height from point 1 to point 5, so the marbles would contain the same gravitational potential energy, which would make it constant.

Score: 1

This response earns a 1. It does not accurately describe a change to make the track an equal height from only points 1 to 5, "The student could make all of the blocks to the same height." This description does not take into account that the starting position must remain higher in order to put the marble into motion. The response does not explain that potential energy depends on height. The response accurately provides an explanation that an equal height throughout the track will result in a constant potential energy, "then the track will be at the same height from point 1 to point 5, the marbles would contain the same gravitational potential energy, which would make it constant."

Response 4

The student would change all of the of the blocks to the same height so they could keep going at the same pace.

Score: 0

This response earns a 0. It does not accurately describe a change to make the track an equal height from only points 1 to 5, "The student would change all of the of the blocks to the same height." This description does not take into account that the starting position must remain higher in order to put the marble into motion. The response does not explain that potential energy depends on height. The response does not accurately provide an explanation that an equal height throughout the track will result in a constant potential energy.





Session 2 Item 22 (TPI) - Rubric

Use the information and your knowledge of science to answer the questions.

The Red Bayou project in northwest Louisiana allows farmers to use river water diverted from the Red River when irrigating their crops.

Part A

Select the correct answer from each drop-down menu to complete the sentences.

The amount of groundwater used for irrigation most likely decreased and as more diverted river water became available. The amount of surface water used for irrigation most likely increased as more diverted river water became available.

Part B

Which change would most likely occur after diverting river water for use in irrigation?

- an increase in soil erosion in the river
 an increase in flooding in the river
- © an increase in the amount of water needed to water crops
- d an increase in sediment, nutrients, and salts on crop soil





Session 2 Item 23 (TPI) - Rubric

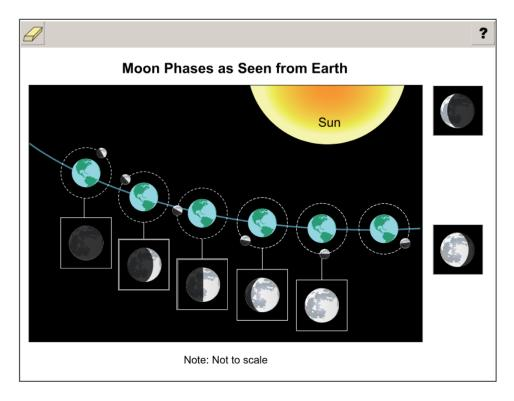
Use the information and your knowledge of science to answer the questions.

Part A

Observers from Earth see different phases of the Moon over time as the Moon orbits around Earth.

Drag the phases of the Moon into the correct boxes to complete the model showing how the phases of the Moon look from Earth.

Not all phases of the Moon will be used.



Note: In Accommodated form, Answer will be Phase Z in first box, and Phase X in second box.

Part B

Based on the information in the Moon phase model, which statement **best** predicts how the phases of the Moon will look as the Moon continues its orbit around Earth in the model?

- (a) The Moon will become brighter with no dark areas as the Moon moves closer to the Sun.
- (b) The Moon will again appear completely dark and the dark area will decrease in size until the Moon is completely bright.
- C A dark area will start to appear on the right side of the Moon and will slowly increase in size until the Moon is completely dark.
- d A dark area will start to appear on the left side of the Moon and will slowly increase in size until the Moon is completely dark.





Session 3 Item 25 (TEI) - Rubric

Based on Figure 2 and Figure 3, select the correct answer from **each** drop-down menu to complete the paragraph.

A magnetic compass needle is able to detect the direction of Earth's magnetic North Pole. Over hundreds of thousands of years, the direction in which a compass needle points would change .

During a normal polarity period, a compass needle points mostly in the direction of the geographic North Pole . After a magnetic pole reversal, a compass needle points mostly in the direction of the geographic South Pole .

Scoring Notes:

This item is worth 2 points. Partial credit (1 point) will be awarded if half or more of the student responses are correct. For this item, the key contains 3 correct responses; therefore 1 point will be awarded if the student selects 2 correct responses.



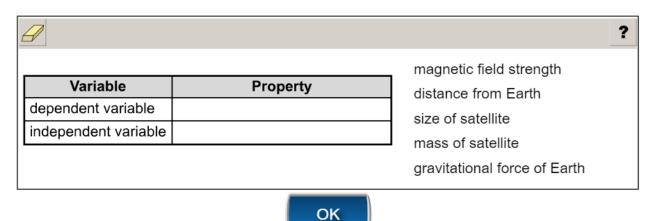


Session 3 Item 26 (TEI)

Scientists will study how Earth's magnetic field changes as distance from Earth changes. Satellites will be placed at different distances from Earth and will be used to measure the strength of Earth's magnetic field.

Drag the correct label into **each** box in the table to identify the dependent and independent variables in the investigation.

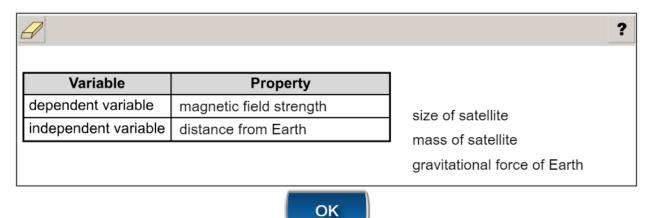
Not all labels will be used.







Session 3 Item 26 (TEI) - Rubric







Session 3 Item 27 (CR)

Scientists are trying to predict when the next magnetic reversal will happen.

Describe information that could be added to Figure 3 to help the scientists predict the next magnetic reversal. Explain how the scientists can use that information to predict the next magnetic reversal.

Scoring Information					
Score	Description				
2	Student's response correctly describes information that could be added to Figure 3 to help the scientists predict the next magnetic reversal and correctly explains how the scientists can use that information to predict the next magnetic reversal.				
1	Student's response correctly describes information that could be added to Figure 3 to help the scientists predict the next magnetic reversal, but does not correctly explain how the scientists can use that information to predict the next magnetic reversal.				
0	Student's response does not correctly describe information that could be added to Figure 3 to help the scientists predict the next magnetic reversal or correctly explain how the scientists can use that information to predict the next magnetic reversal. OR Student's response is blank, irrelevant, or too brief to evaluate.				

Scoring Notes:

- Description of information that could be added to Figure 3 to help the scientists predict the next magnetic reversal (1 point)
- Explanation of how scientists can use that information to predict the next magnetic reversal (1 point)

Examples include:

- The amount of time it has taken for the rocks to change magnetic direction in the past should be added to Figure 3.
- The scientists can use the amount of time it has taken for the rocks to change magnetic direction to estimate when Earth's magnetic poles will reverse in future years.

Accept other reasonable answers.





Session 3 Item 30 (TEI) - Rubric

Select the correct answer from the drop-down menus to complete each sentence.

During the Great Drought, a decrease in the growth of corn had the greatest impact on the survival of the Anasazi people. As conditions changed, the Anasazi relied more on domesticated turkeys and rabbits for food.

Scoring Notes:

This item is worth 2 points. Partial credit (1 point) will be awarded if half or more of the student responses are correct. For this item, the key contains 3 correct responses; therefore 1 point will be awarded if the student selects 2 correct responses.





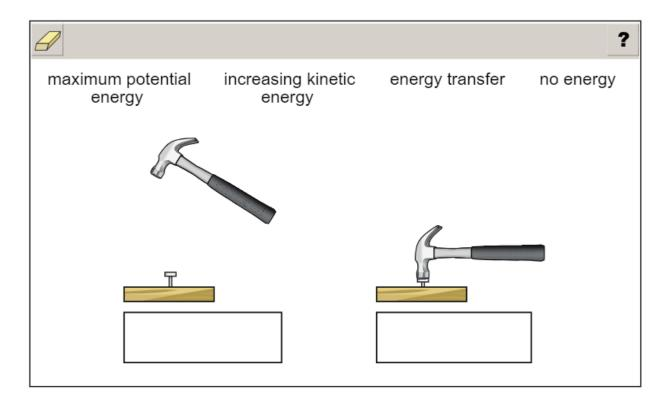
Session 3 Item 35 (TEI)

Use the information and your knowledge of science to answer the question.

The model shows a hammer and a nail in two positions. The first position shows the hammer in a resting position above the nail. The second position shows when the hammer makes contact with the nail.

Drag the labels into the correct boxes in the model to **best** describe each position of the hammer and the nail.

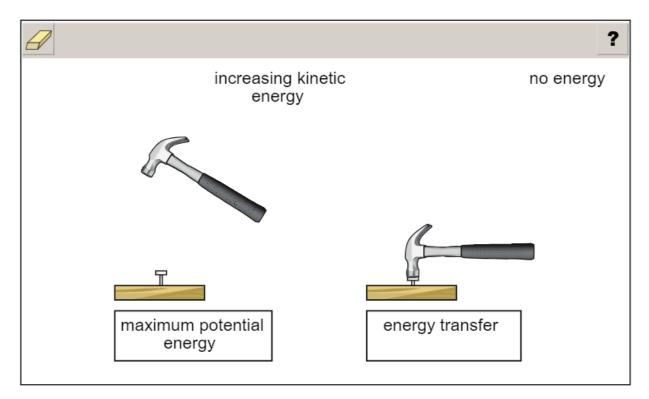
Not all labels will be used.







Session 3 Item 35 (TEI) - Rubric



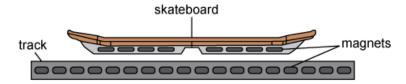




Session 3 Item 37 (TEI) - Rubric

Use the information and your knowledge of science to answer the question.

Engineers have recently designed skateboards that use magnets to float along a track, as shown in the figure.



Select the correct answer from **each** drop-down menu to complete the paragraph about the design of these skateboards.

The engineers observed that the skateboard floats above the track because the magnets on the						
skateboard repel	,					
the force between the skateboard and the track increases . If the magnets are removed from						
the skateboard, the height of the skateboard should decrease .						

Scoring Notes:

This item is worth 2 points. Partial credit (1 point) will be awarded if half or more of the student responses are correct. For this item, the key contains 3 correct responses; therefore 1 point will be awarded if the student selects 2 correct responses.

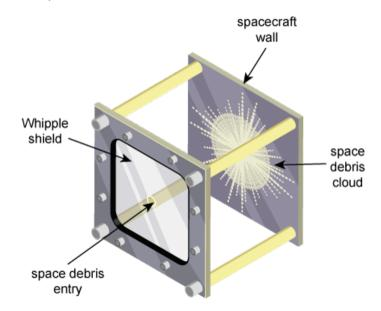




Session 3 Item 40 (TEI) - Rubric

Use the information and your knowledge of science to answer the question.

Whipple shields are used to protect spacecraft from collisions with smaller pieces of space debris, as shown in the image. The shield uses a layer of aluminum to break up pieces of incoming space debris into much smaller pieces before they collide with the spacecraft.



Select the correct answer from each drop-down menu to complete the paragraph.

	Illision between a sma		piece and the spacecraft wall, the the force of the spacecraft	
wall. The fo	rce of the space deb	ris piece is directed	toward the wall	
The force o	f the spacecraft wall i	is directed toward	the piece \$	
Engineers o	an further reduce the	force of incoming	space debris on the spacecraft	
by slightly	increasing \$	the thickness of th	ne aluminum layer.	

Scoring Notes:

This item is worth 2 points. Partial credit (1 point) will be awarded if half or more of the student responses are correct. For this item, the key contains 4 correct responses; therefore 1 point will be awarded if the student selects 2 or more correct responses.



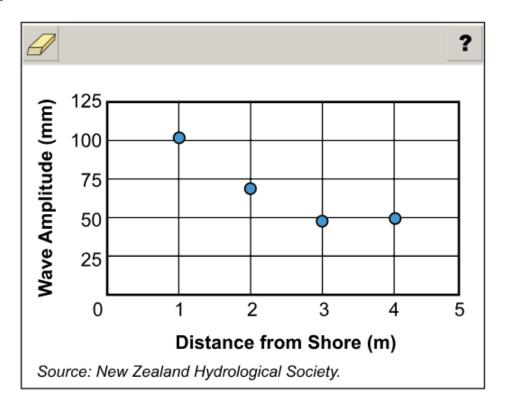


Session 3 Item 41 (TEI)

Use the information and your knowledge of science to answer the question.

An observer standing on the shore of a lake noticed that boats traveling through the water produce waves of different sizes. The observer collected data on how the amplitude of waves from a boat changes as the waves moves closer to the shore. The data from these observations are shown in the graph.

Select the data point that shows when the waves from the boat have the **most** energy.







Session 3 Item 41 (TEI) - Rubric

