2025 LEAP Results

Statewide Summary



LEAP Release History

Summer	Testing Window	Student Reports Released	Roll Ups Released
2016	April 11 - May 6	Friday, July 29, 2016	August 4, 2016
2017	April 3 - May 5	Friday, June 30, 2017	July 12, 2017
2018	April 9 - May 4	Friday, June 29, 2018	July 10, 2018
2019	April 1 - May 3	Friday, June 28, 2019	July 11, 2019
2021	April 26 - May 26	Friday, July 23, 2021	August 4, 2021
2022	April 25 - May 25	Wednesday, July 27, 2022	August 3, 2022
2023	April 25 - May 26	Monday, July 24, 2023	August 2, 2023
2024	April 15 - May 17	Thursday, July 18, 2024	July 24, 2024
2025	April 2 - May 14	Monday, June 30, 2025	July 3, 2025



2025 LEAP Results: Statewide

2024-2025 School Year

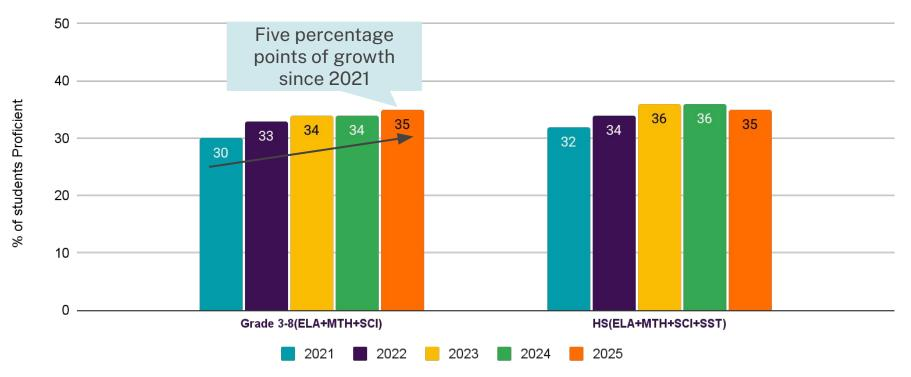


2025 LEAP Results Summary

- Grades 3-8 Overall Mastery & Above: Up one percentage point (35%)
 - ELA Overall: Maintained current Mastery & Above rate
 - Up: 4th (+2) and 6th (+1)
 - Down: 3rd (-2), 5th (-1), 7th (-1), 8th (-1)
 - Math Overall: Up two percentage points
 - Up: 3rd (+1), 4th (+1), 6th (+3), 7th (+3), 8th (+3)
 - Down: 5th (-2)
 - Science Overall: Up one percentage point
 - Up: 5th (+4), 7th (+3), 8th (+3)
 - Same: 4th and 6th
 - Down: 3rd (-6)

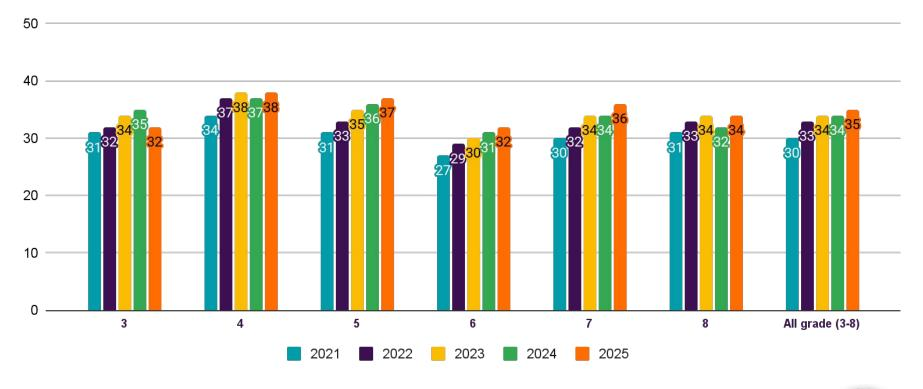


Louisiana's 3-8 Students continue to see progress



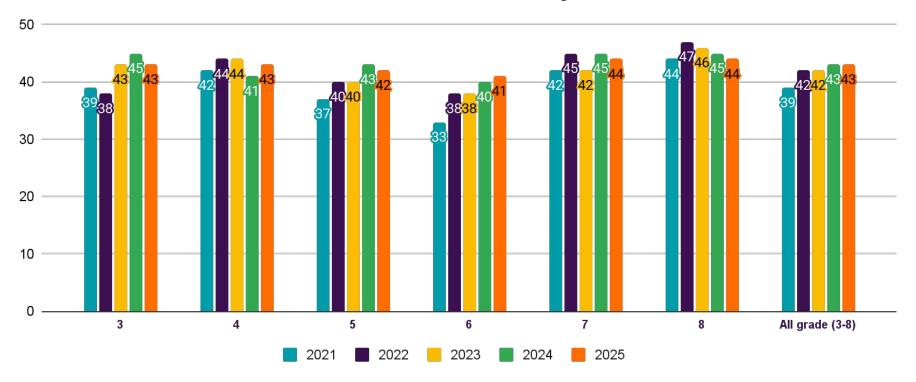


ELA, Math, and Science Grade 3-8 Mastery+ Combined



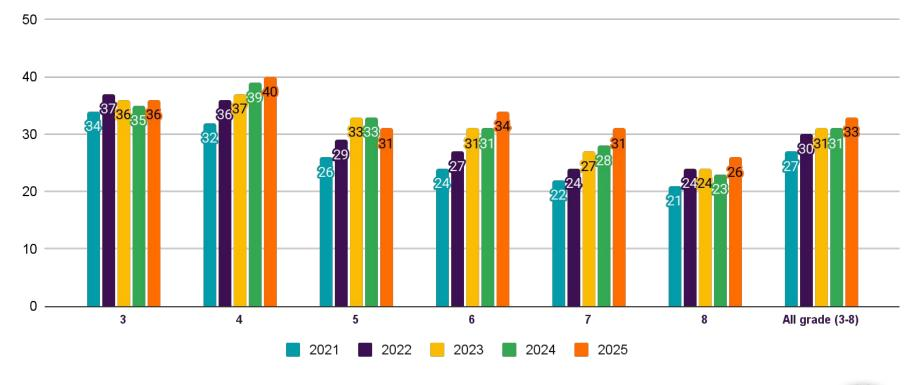


ELA Grade 3-8 Mastery+



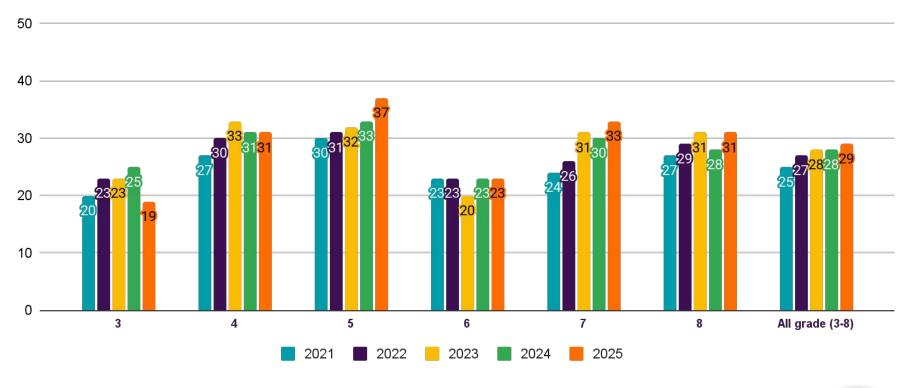


Math Grade 3-8 Mastery+





Science 3-8 Mastery +



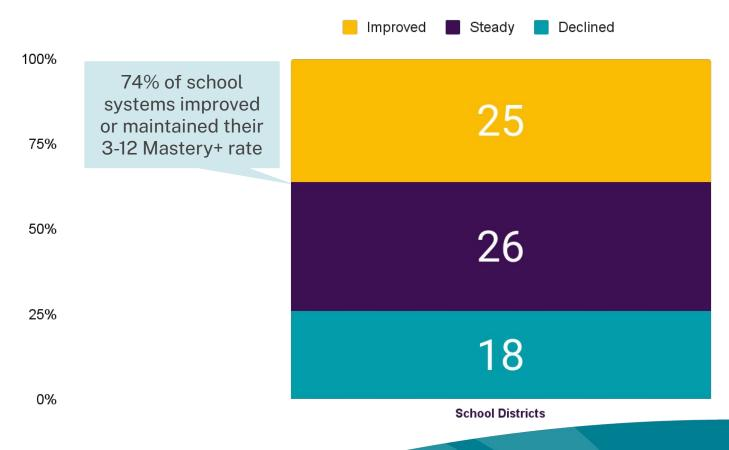


2025 LEAP Results: School Systems

2024-2025 School Year



School Systems Overall 3-12 Mastery & Above





Top Achieving Systems Overall 3-12 Mastery+

Parish	Mastery+
Ascension Parish	53%
West Feliciana Parish	52%
Central Community	50%
Plaquemines Parish	49%
Zachary Community	48%
Cameron Parish	45%
St. Tammany Parish	45%

Parish	Mastery+
Vermilion Parish	45%
St. Charles Parish	44%
DeSoto Parish	43%
Lafayette Parish	43%
Lincoln Parish	43%
Livingston Parish	43%

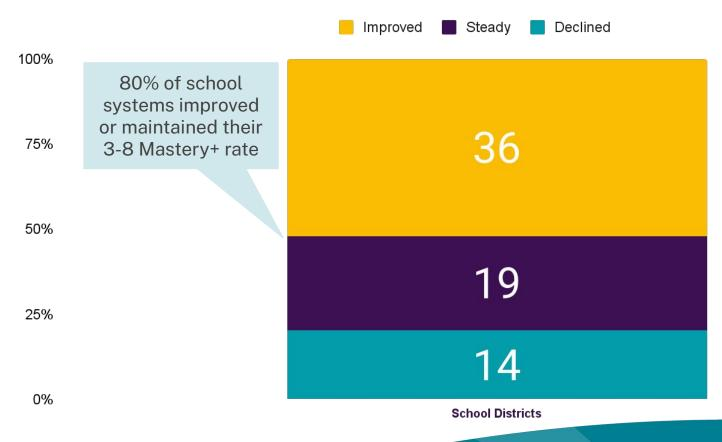
Top Improving Systems Overall 3-12 Mastery+

Parish	Change
Caldwell Parish	+4
East Carroll Parish	+4
Jackson Parish	+3
Rapides Parish	+3
St. John the Baptist Parish	+3
City of Monroe School District	+3
Assumption Parish	+2

Parish	Change
Calcasieu Parish	+2
Natchitoches Parish	+2
Pointe Coupee Parish	+2
Red River Parish	+2
Tangipahoa Parish	+2
Union Parish	+2
Orleans Parish	+2



School Systems Overall 3-8 Mastery & Above





Top Improving Systems Overall 3-8 Mastery+

Parish	Change
Red River Parish	+5
East Carroll Parish	+4
St. John the Baptist Parish	+4
Assumption Parish	+3
Caldwell Parish	+3

Parish	Change
Jackson Parish	+3
Natchitoches Parish	+3
Rapides Parish	+3
Tangipahoa Parish	+3
City of Monroe School District	+3

Transitioning to Revised Accountability System

- This marks the final set of LEAP data used under Louisiana's current accountability system.
- LEAP tests taken during the upcoming school year will contribute to 2026 school performance scores, the first calculated under the revised system.

LEAP Data	School Performance Scores	Accountability System
2024-2025	2025 (Released late 2025)	Current
2025-2026	2026 (Released late 2026)	Revised