

2017 TEACHER AND PRINCIPAL OF THE YEAR Guide for Using the Online Application Portal

This document provides technical guidance regarding how to create and submit your online application.

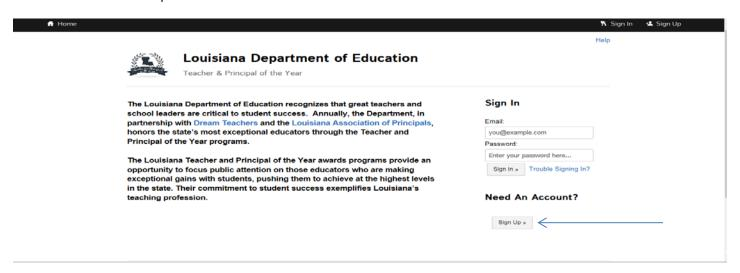
Online Application Due Date: January 29, 2016

Steps to Complete:

- 1. Register as a user
- 2. Create online application
- 3. Submit application
- 4. Complete satisfaction survey

Register:

- Enter the online portal @ https://ldoe-tpy.fluidreview.com/.
 - Using Chrome as your main browser is recommended.
- Click "Sign Up."
- Follow instructions in the system to complete registration.
- You will need to enter an access code:
 - o Teachers- 2017TOY
 - o Principals- 2017POY



> Create Online Application:

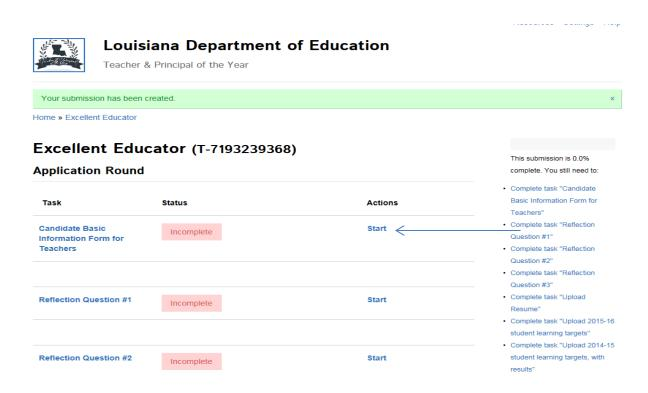
Select category, enter access code, and click "Get Started."

Create a new submission?

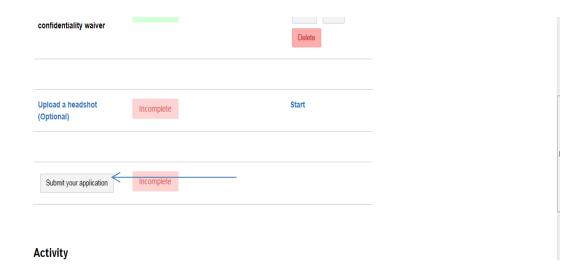
| Please fill any | of the necessary inf | ormation shown below (if applicable) to get start | ed. |
|-----------------|----------------------|---|-----|
| Category: | Principals | | |
| Access Code: | 2017POY | | |
| Get Started | | | |



- Each application piece is listed as a separate component.
- You may complete the components in any order.
- You do not have to complete all components at one time. You can save your work and exit the system, reentering at a later time/date.
- To begin a component, select "Start."
- You may return back to the main application page at any time by selecting "Back." (top/right)



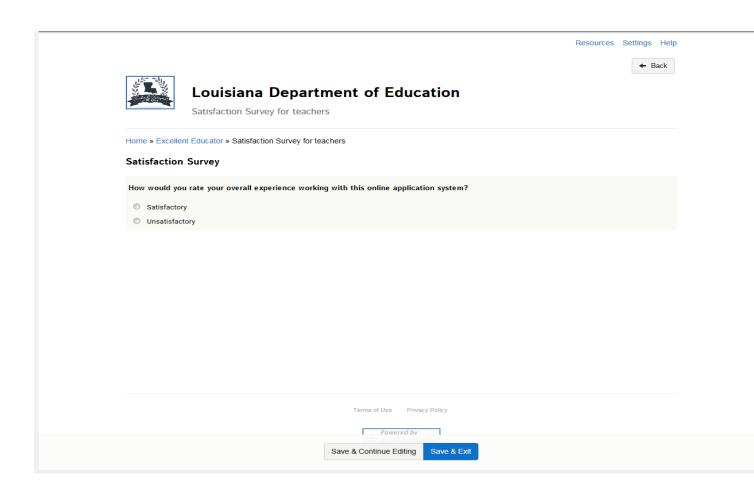
Submit Application: When you've complete all components, click "Submit your application."





Satisfaction Survey

• After submitting your application, return to the main menu and respond to the satisfaction survey.



Questions- Reach out any time to <u>excellent.educators@la.gov</u>.

